

Community Metrics Report

Tully Foote Reporting on July 2019

Comparisons are to July 2018 Report

Contents

Awareness Metrics
Membership Metrics
Engagement Metrics
Code Metrics

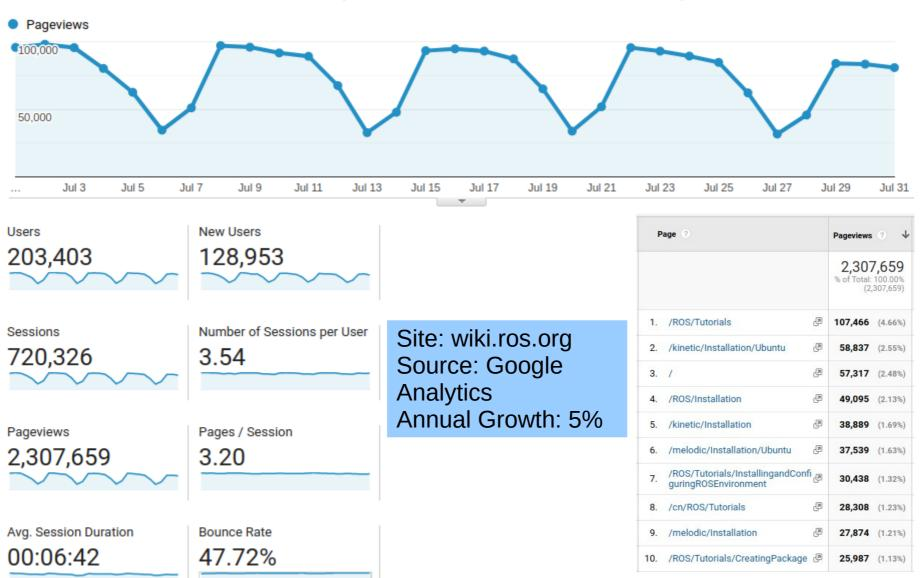
Source: Metrics categories borrowed from Dawn Foster of MeeGo: http://wiki.meego.com/Metrics

Awareness Metrics

Discovering the community, learning more about it (potential community members)

ros.org: Visitors & Page Views

wiki.ros.org Visitors: July 2019



China 41,357 (19.88%) United States 36,531 (17.56%) Japan 19,738 (9.49%) Germany 15,525 (7.46%) South Korea 9,382 (4.51%)

India

France

Canada

Italy

Singapore

Australia

Spain

Hong Kong

Brazil

Turkey

Netherlands

Poland

Philippines

Thailand

(not set)

Indonesia

Switzerland

United Kingdom

9,345 (4.49%)

4,972 (2.39%)

4,856 (2.33%)

4,056 (1.95%)

3,854 (1.85%)

3,516 (1.69%)

3,464 (1.66%)

3,207 (1.54%)

3,114 (1.50%)

3,080 (1.48%)

2,941 (1.41%)

2,548 (1.22%)

2,253 (1.08%)

1,822 (0.88%)

1,820 (0.87%)

1,711 (0.82%)

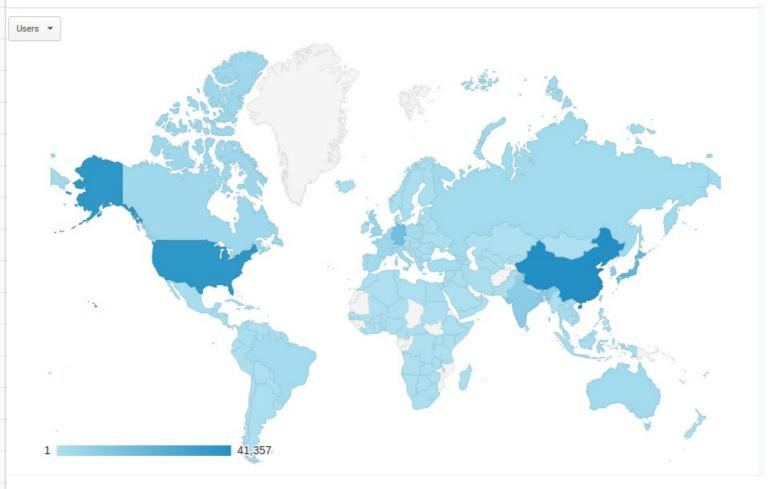
1,585 (0.76%)

1,478 (0.71%)

1,429 (0.69%)

1,345 (0.65%)

wiki.ros.org visitor locations:



Source: Google Analytics Site: wiki.ros.org in July 2019

6

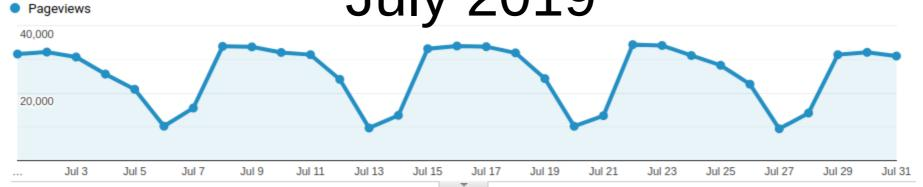
Public wiki.ros.org Mirrors

- Asia:
 - Singapore
 - China
 - Tokyo, Japan
 - Ho Chi Minh, Vietnam
- Europe:
 - Ireland
 - Freiburg, Germany
 - Barcelona, Catalonia
- North America:
 - College Park, Maryland
 - Saint Louis, Massachusetts
 - Potsdam, New York
- South America
 - Sao Paulo, Brazil

This report does not include data from these mirrors.

Source: http://wiki.ros.org/Mirrors

answers.ros.org visitors: July 2019







Sessions Number of Sessions per User 2.71

Site: answers.ros.org Source: Google Analytics Annual Growth: 22%

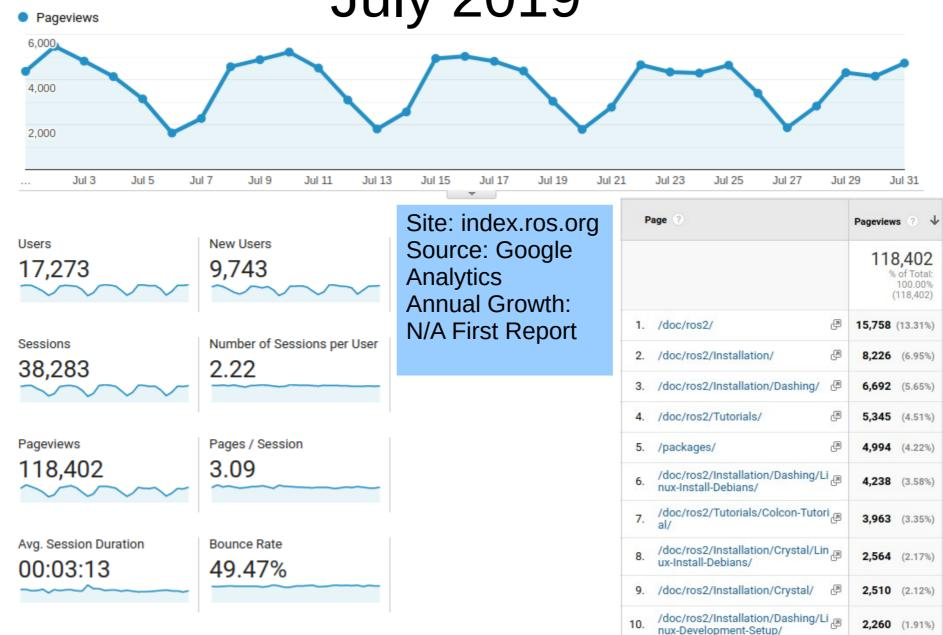
394,739	2.71
Pageviews	Pages / Session
793,740	2.01

Avg. Session Duration 00:05:05

Bounce Rate 63.17%

Page ?		Pageview	s ? \
		793,740 % of Total: 100.00% (793,740)	
1.	/questions/	14,781	(1.86%)
2.	/question/325039/apt-update-fail s-cannot-install-pkgs-key-not-work@ ing/	5,422	(0.68%)
3.	/question/57213/how-i-completel y-remove-all-ros-from-my-system/	2,844	(0.36%)
4.	/questions/ask/	2,316	(0.29%)
5.	/question/143496/roslaunch-is-n either-a-launch-file-in-package-nor (-) -is-a-launch-file-name/	2,014	(0.25%)
6.	/question/87866/how-to-edit-the-bashrc-file/	2,002	(0.25%)
7.	/question/33769/how-to-get-ros-v @ ersion/	1,871	(0.24%)
8.	/question/235397/e-unable-to-loc ate-package-ros-kinetic-desktop-f @ ull/	1,791	(0.23%)
9.	/question/39657/importerror-no-module-named-rospkg/	1,481	(0.19%)
10.	/question/195962/rviz-fixed-fram e-world-does-not-exist/	1,412	(0.18%)

index.ros.org visitors: July 2019



Membership Metrics

Taking the time to sign up and join the community (passive and active community members)

Site & list membership

- discourse.ros.org users
 - 4.2k (39% increase)
- ros-users@lists.ros.org subscribers (deprecated):
 - 1,902 (2% decrease)
- wiki.ros.org users:
 - 8,473 (10% increase)
- answers.ros.org users:
 - 34,054 (51% increase)

Answers is currently subject to a profile spam attack. There are several thousand zero trust users that need to be cleared.

Sources: MailMan, MoinMoin, askbot, Discourse

Sampled: 2019-08-19

Engagement Metrics

Interacting with other community members (active community members)

wiki.ros.org: activity in July 2018

- Wiki pages:
 - 117,488 (15% increase)
- Wiki page edits:
 - 24.1 / day (averaged over July, 40% increase)
- Wiki page views:
 - 74,440 / day (averaged over July, 5% increase)

answers.ros.org: activity

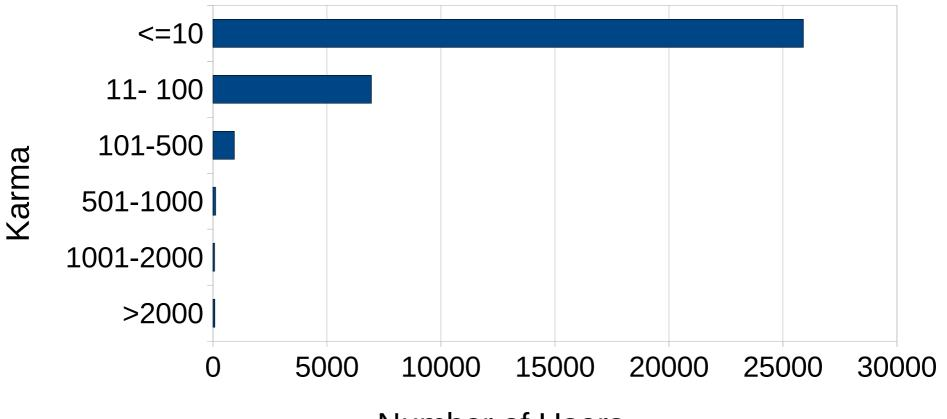
- Total questions:
 - 48,222 (14% increase)
- Answered questions:
 - 32,605 (11% increase)
- New questions in July:
 - 677 (21.8 / day, 4% increase)

Source: answers.ros.org

Sampled: 2019-08-29

answers.ros.org Karma

Sampled 2019-08-26



Number of Users

Histogram of users by karma. Users get karma points for having answers upvoted (+10) or accepted (+15) and for accepting someone else's answer (+2).

discourse.ros.org activity

Site Statistics

	Last 7	Last 30	All Time
Topics	26	95	3.1k
Posts	208	912	24.0k
Users	42	140	4.2k
Active Users	375	682	-
Likes	106	363	7.9k

Source: http://discourse.ros.org/about

Sampled: 2019-08-19

Code Metrics

Engaging with the ROS project at a code level (developers and users)

Binary Downloads – July 2019

- Total Unique Visitors downloading .deb files:
 - 437,687 (33 % increase)
- Total downloads of .deb packages:
 - 20,645,089 (27% increase)
- Unique package names downloaded as .deb files:
 - 11,403 (3% decrease)
- Number of unique versions of .deb packages downloaded:
 - 55,277 (22 % decrease)

Source: Apache2, counting only downloads from the main repository (not the testing repository, shadow-fixed, or mirrors) Some server logs may have been lost prior to analysis.

Top 40 Downloaded Packages Direct downloads from packages.ros.org - July 2019

python-catkin-pkg-modules	83057	ros-kinetic-geneus	49546
python-catkin-pkg	82967	ros-kinetic-genpy	49541
python-rosdep	75091	ros-kinetic-gennodejs	49533
python-rospkg-modules	73874	ros-kinetic-genlisp	49533
python-rospkg	73853	ros-kinetic-std-srvs	49532
python-rosdistro	73468	ros-kinetic-genmsg	49523
python-rosdistro-modules	73370	ros-kinetic-gencpp	49518
ros-kinetic-actionlib	52232	ros-kinetic-message-generation	49492
ros-kinetic-pluginlib	51652	ros-kinetic-roslaunch	49465
ros-kinetic-class-loader	51512	ros-kinetic-cpp-common	49453
ros-kinetic-roscpp	50477	ros-kinetic-rosout	49386
ros-kinetic-catkin	50380	ros-kinetic-rosparam	49380
ros-kinetic-dynamic-reconfigure	50238	ros-kinetic-sensor-msgs	49370
ros-kinetic-std-msgs	49897	ros-kinetic-rostest	49357
ros-kinetic-rosgraph-msgs	49888	ros-kinetic-rosmaster	49291
ros-kinetic-rosconsole	49837	ros-kinetic-rosbuild	49288
ros-kinetic-message-filters	49779	ros-kinetic-message-runtime	49275
ros-kinetic-xmlrpcpp	49708	ros-kinetic-rostime	49269
ros-kinetic-geometry-msgs	49673	ros-kinetic-roslib	49255
ros-kinetic-rospy	49655	ros-kinetic-rosbag	49249

Downloads by architecture

Direct downloads from packages.ros.org - July 2019 Results larger than 0.001%

i386: 0.93 %

amd64: 87.24 %

armhf: 2.60 %

arm64: 4.29 %

source: 0.00 %

artful_amd64: 0.00 %

bionic amd64: 25.30 %

bionic_arm64: 2.43 %

bionic_armhf: 0.82 %

precise_amd64: 0.05 %

precise_i386: 0.00 %

quantal_amd64: 0.00 %

quantal_i386: 0.00 %

saucy_amd64: 0.00 %

saucy_i386: 0.00 %

stretch_amd64: 0.38 %

stretch_arm64: 0.05 %

stretch_armhf: 0.00 %

trusty_amd64: 5.83 %

trusty_armhf: 0.13 %

trusty_i386: 0.16 %

utopic_amd64: 0.00 %

utopic_i386: 0.00 %

xenial_amd64: 50.27 %

xenial_arm64: 1.61 %

xenial_armhf: 1.45 %

xenial i386: 0.68 %

Binary Downloads by rosdistro

The fraction of packages downloaded per rosdistro

- Hydro and earlier: 0.00 %
- Indigo: 5.02 % (Long Term Support Release)
- Jade: 0.00 %
- Kinetic: 53.06 % (Long Term Support Release)
- Lunar: 0.85 %
- Melodic: 26.71 % (Long Term Support Release)
- Bouncy and earlier ROS 2: 0.12 %
- Crystal 0.62 %
- Dashing 1.51 % (Long Term Support Release)
- Rosdistro independent: 12.10% (packages like python-rosdistro and python-rosinstall, as well as backported 3rdparty libraries like pcl and colladadom)

Public Debian Package Mirrors

- USTC (China)
- Tsinghua University (China)
- Ireland
- Singapore
- Freiburg (Germany)
- Delft University of Technology (The Netherlands)
- Clarkson University (USA)
- University of Maryland (USA)
- Centro Universitário da FEI (Brazil)
- University of Tokyo(Japan)

This report does not include data from these mirrors.

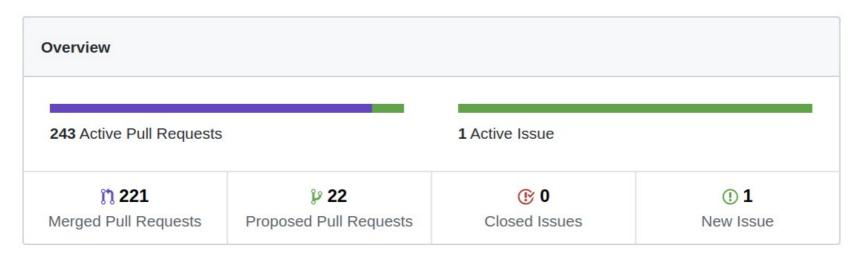
Source:

http://wiki.ros.org/ROS/Installation/UbuntuMirrors

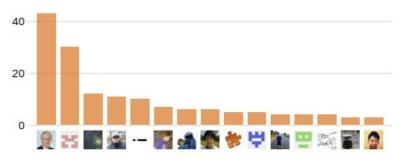
rosdistro activity

July 19, 2019 – August 19, 2019

Period: 1 month ▼



commits to master and 234 commits to all branches. On master, 10 files have changed and there have been 1,330 additions and 258 deletions.



The rosdistro http://github.com/ros/rosdistro is the repository where releases are managed and the main index of publicly announced ROS packages. Most pull requests on this repository are requests for indexing or packaging of ROS packages.

Research use

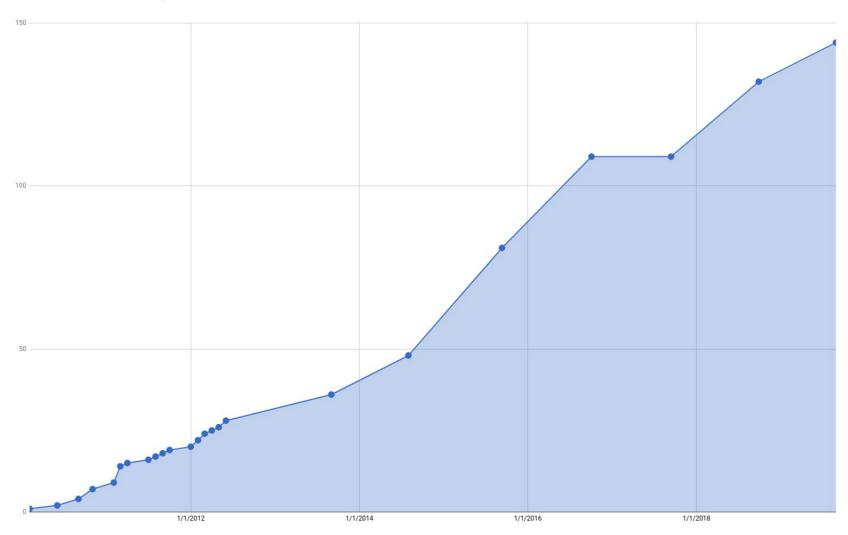
Total number of papers citing "ROS: an opensource Robot Operating System" (Quigley et al., 2009):

5875 (22% increase)

Source: Google Scholar 2019-08-19

Documented ROS Robots

Robots listed on robots.ros.org



The number of different types of robots available to the community with ROS drivers.

Source: Ken Conley, Tully Foote, wiki.ros.org/Robots, 2017 changed over to robots.ros.org